

## SCORE BY QUARTERS

Team	1st	2nd	3rd	4th	Total
Miami (OH)	7	7	3	0	17
Ball St.	6	6	0	3	15

#### SCORING SUMMARY

Qtr	Time	Scoring Play	V-H
1st	08:24	BSU - #6 V.Pemberton 9 yd pass from #1 K.Kelly (#96 J.Courville kick blocked), 9-92, 04:25	0-6
1st	04:00	MIA - #15 C.McDonald 10 yd pass from #2 A.Smith (#98 G.Nicholson kick), 2-13, 00:49	7-6
2nd	14:10	MIA - #0 R.Amos 1 yd rush (#98 G.Nicholson kick), 6-74, 02:58	14-6
2nd	08:30	BSU - #96 J.Courville 45 yd FG, 11-45, 05:34	14-9
2nd	00:37	BSU - #96 J.Courville 29 yd FG, 16-81, 05:33	14-12
3rd	02:53	MIA - #98 G.Nicholson 37 yd FG, 4-0, 01:53	17-12
4th	03:09	BSU - #96 J.Courville 29 yd FG, 9-81, 04:23	17-15

#### TIME DETAILS

Kickoff time: 12:02 PM End of Game: 03:02 PM Total elapsed: 02:59

#### OFFICIALS

Referee: Andrew Speciale Umpire: John Hanneke Jr Linesman: Kevin Moss Line judge: Gary Jagodzinski Back judge: William Foltz Field judge: Brad Brunet Side judge: Scott Macdonald Center judge: Kendall Gant Replay Official: Andrew McGrath

#### WEATHER

Weather: Cloudy 37 F Wind: South East 9 mph





## FULL GAME

## MIAMI (OH)

RUSHING		No.	Gain	Loss	Net	TD	Lg	Avg
Rashad Amos		13	43	6	37	1	11	2.8
Aveon Smith		6	9	1	8	0	5	1.3
Kenny Tracy		2	3	1	2	0	3	1.0
Kevin Davis		1	2	0	2	0	2	2.0
TEAM		2	0	3	-3	0	0	-1.5
	Totals:	24	57	11	46	1	11	1.9
PASSING		С	-A-I	Yds	TD	Loi	ng	Sack
Aveon Smith		14-	24-2	170	1	36	6	0
	Totals:	14-	-24-2	170	1	30	6	0
RECEIVING		TAF	R No.	Yard	s Y/	VC	TD	Long
Javon Tracy		9	6	70	2	6	0	17
Cade McDonald		9	5	58	2	5	1	36
Kenny Tracy		1	1	28	3	3	0	28
Joe Wilkins Jr.		3	1	11	(	)	0	11
Kevin Davis		1	1	3	(	6	0	3
Miles Marshall		1	0	0	(	)	0	0
	Totals:	24	14	170	9	0	1	36

PUNTING			No.	Yds	Avg	Lo	ng	In20	ΤВ
Alec Bevelhimer			5	213	42.6	4	8	4	0
	Tot	als:	5	213	42.6	4	8	4	0
RETURNS		Punt	t	ł	Kickof	f	I	nterce	pt
	No	Yds	Lg	No	Yds	Lg	No	Yds	Lg
Cade McDonald	1	12	12	0	0	0	0	0	0
Kevin Davis	0	0	0	1	44	44	0	0	0
Kenny Tracy	0	0	0	2	39	20	0	0	0
Grant Lyons	0	0	0	1	10	10	0	0	0
Raion Strader	0	0	0	0	0	0	1	30	30
Corban Hondru	0	0	0	0	0	0	1	43	43
Totals:	1	12	12	4	93	44	2	73	43
FIELD GOALS			Qtr	Т	ime	Di	st	Res	ult
Graham Nicholson			3rd	02	2:53	3	7	GO	DD

Yards

255

Rcv

58

70

28

3

Avg

63.8

12

0

0

KR PR

0

0 0

39

44

ΤВ

3

IR

0

0

0

0

No.

4

Rush

0

0

2

2

## BALL ST.

Kinal Kallu					iain	Loss	Net	TD	) Lą	J	Avg
Kiael Kelly			20	1	147	11	136	0	55	5	6.8
Marquez Cooper			31	1	138	2	136	0	23	3	4.4
Vaughn Pemberton			1		3	0	3	0	3		3.0
TEAM			1		0	1	-1	0	0		-1.0
	Tota	ls:	53	2	288	14	274	0	55	5	5.2
PASSING			0	)-A	-1	Yds	TD	Lo	ong	S	ack
Kiael Kelly					9-2	91	1	-	18		1
	Tot	als:	14	-19	9-2	91	1		18		1
RECEIVING			TA	R	No.	Yard	s Y/	AC	TD	L	ong
Ahmad Edwards			6		4	22	1	1	0		7
Qian Magwood			4		3	12	1	0	0		8
Vaughn Pemberton			3		2	15		7	1		9
Marquez Cooper			2		2	13		7	0		11
Tanner Koziol			2		1	18		1	0		18
Nick Presley			1		1	8	4	4	0		8
Nick Munson			1		1	3	;	3	0		3
	Tot	als:	19	9	14	91	4	3	1		18
PUNTING			No		Yds	Avg	Lo	ng	In20	)	тв
Lucas Borrow			4		165	41.2	5	0	0		0
	Tot	als:	4		165	41.2	5	0	0		0
RETURNS		Pu	nt			Kicko	ff		Inter	ce	pt
	No	Yd	s L	g	No	Yds	Lg	No	Yd	ls	Lg
Qian Magwood	3	-1	1	0	0	0	0	0	0	)	0
Ahmad Edwards	0	0		0	1	23	23	0	0	)	0
Jordan Coleman	0	0	1	0	0	0	0	1	-3	3	0
Cole Pearce	0	0		0	0	0	0	1	1		1
Totals:	3	-1	1	0	1	23	23	2	-2	2	1

FIELD GOALS	Qtr	Time	D	ist	Res	sult
Jackson Courville	2nd	08:30	1 Z	15	GO	OD
Jackson Courville	2nd	00:37	2	29	GO	OD
Jackson Courville	4th	03:09	2	29	GO	OD
Jackson Courville	4th	01:01	4	2	BLOO	CKED
KICKOFFS	No.	Yard	S	Avg	тв	OB
Jack Drake	5	287		57.4	1	0
ALL-PURPOSE	Rush	Rcv	KR	PR	IR	Total
Marquez Cooper	136	13	0	0	0	149
Kiael Kelly	136	0	0	0	0	136
	_	~~	~~	~	~	45
Ahmad Edwards	0	22	23	0	0	45

FUMBLES	
	Mana

Graham Nicholson

Cade McDonald

Javon Tracy

Kenny Tracy

Kevin Davis

Miami (OH) - None Ball St. - Kiael Kelly 1-0

KICKOFFS

ALL-PURPOSE



ΟВ

0

Total

70

70

69

49



FULL GAME	MIA	BSU
FIRST DOWNS	12	21
Rushing	4	15
Passing	7	6
Penalty	1	0
NET YARDS RUSHING	46	274
Rushing Attempts	24	53
Average Per Rush	1.9	5.2
Rushing Touchdowns	1	0
Yards Gained Rushing	57	288
Yards Lost Rushing	11	14
NET YARDS PASSING	170	91
Completions-Attempts-Int	14-24-2	14-19-2
Average Per Attempt	7.1	4.8
Average Per Completion	12.1	6.5
Passing Touchdowns	1	1
TOTAL OFFENSE YARDS	216	365
Total offense plays	48	72
Average Gain Per Play	4.5	5.1
Fumbles: Number-Lost	1-0	1-0
Penalties: Number-Yards	2-20	3-30
PUNTS-YARDS	5-213	4-165
Average Yards Per Punt	42.6	41.2
Net Yards Per Punt	44.8	38.2
Inside 20	4	0
50+ Yards	0	1
Touchbacks	0	0
Fair catch	0	2
KICKOFF-YARDS	4-255	5-287
Average Yards Per Kickoff	63.8	57.4
Net Yards Per Kickoff	39.2	33.8
Touchbacks	3	1
Fair Catch Yards	0	0
Punt returns: Number-Yards-TD	1-12-0	311-0
Average Per Return	12.0	-3.7
Kickoff returns: Number-Yds-TD	4-93-0	1-23-0
Average Per Return	23.2	23.0
Interceptions: Number-Yds-TD	2-73-0	22-0
Fumble Returns: Number-Yds-TD	0-0-0	0-0-0
Miscellaneous Yards	0	0
Possession Time	22:34	37:26
1st Quarter	07:28	07:32
2nd Quarter	03:42	11:18
3rd Quarter	06:10	08:50
4th Quarter	05:14	09:46
Third-Down Conversions	1-9	2-12
Fourth-Down Conversions	0-1	2-2
Red-Zone Scores-Chances	3-3	3-4
Touchdowns	2-3	1-4
Field goals	1-3	2-4
Sacks By: Number-Yards	1-2	0-0
PAT Kicks	2-2	0-1
2Pts Conversions	0-0	0-0
Field Goals	1-1	3-4
Points off Turnover	10	3





## FULL GAME MIAMI (OH)

#	Name		Solo	Ast	Total	Sacks-Yds	TFL-Yds	FF	FR-Yds	Int-Yds	BrUp	Blks	QBH
10	Ty Wise		9	10	19	0.0-0	1.0-1	0	0-0	0-0	0	0	0
15	Matt Salopek		3	10	13	0.0-0	0.0-0	0	0-0	0-0	0	0	0
2	Yahsyn McKee		4	6	10	0.0-0	0.0-0	0	0-0	0-0	0	0	0
16	Eli Blakey		2	7	9	0.0-0	0.0-0	0	0-0	0-0	0	0	0
21	Michael Dowell		4	4	8	0.0-0	1.0-1	0	0-0	0-0	1	0	0
23	Oscar McWood		0	8	8	0.0-0	1.0-1	0	0-0	0-0	0	0	0
13	Raion Strader		3	3	6	0.0-0	0.0-0	0	0-0	1-30	0	0	0
8	Brian Ugwu		1	5	6	0.5-1	1.0-2	0	0-0	0-0	0	0	0
6	Jacquez Warren		2	1	3	0.0-0	0.0-0	0	0-0	0-0	0	0	0
94	Joshua Lukusa		2	1	3	0.0-0	0.0-0	0	0-0	0-0	0	0	0
90	Caiden Woullard		1	2	3	0.5-1	0.5-1	0	0-0	0-0	0	1	0
0	Austin Ertl		0	2	2	0.0-0	0.0-0	0	0-0	0-0	0	0	0
99	Anthony Collier II		0	2	2	0.0-0	0.5-0	0	0-0	0-0	0	0	0
24	Mychal Yharbrough		1	0	1	0.0-0	0.0-0	0	0-0	0-0	0	0	0
96	Kobe Hilton		1	0	1	0.0-0	0.0-0	0	0-0	0-0	0	1	0
11	Corey Suttle		1	0	1	0.0-0	0.0-0	0	0-0	0-0	0	0	0
1	Joe Wilkins Jr.		1	0	1	0.0-0	0.0-0	0	0-0	0-0	0	0	0
2	Aveon Smith		1	0	1	0.0-0	0.0-0	0	0-0	0-0	0	0	0
29	Silas Walters		0	1	1	0.0-0	0.0-0	0	0-0	0-0	0	0	0
20	Adam Trick		0	1	1	0.0-0	0.0-0	0	0-0	0-0	0	0	0
12	Corban Hondru		0	1	1	0.0-0	0.0-0	0	0-0	1-43	0	0	0
		Totals	36	64	100	1.0-2	5.0-6	0	0-0	2-73	1	2	0

## BALL ST.

#	Name		Solo	Ast	Total	Sacks-Yds	TFL-Yds	FF	FR-Yds	Int-Yds	BrUp	Blks	QBH
1	Aljareek Malry		4	3	7	0.0-0	0.0-0	0	0-0	0-0	0	0	0
40	Cole Pearce		3	4	7	0.0-0	0.5-1	0	0-0	1-1	0	0	0
9	Keionte Newson		2	3	5	0.0-0	0.0-0	0	0-0	0-0	0	0	0
23	Loren Strickland		2	2	4	0.0-0	0.5-1	0	0-0	0-0	1	0	0
8	Sidney Houston		1	3	4	0.0-0	0.5-0	0	0-0	0-0	0	0	0
4	Tyler Potts		2	1	3	0.0-0	1.0-4	0	0-0	0-0	1	0	0
11	Damion Charity		1	2	3	0.0-0	0.0-0	0	0-0	0-0	0	0	0
94	Jack Sape		1	2	3	0.0-0	0.0-0	0	0-0	0-0	0	0	0
26	Jordan Coleman		2	0	2	0.0-0	0.0-0	0	0-0	13	0	0	0
3	Jordan Riley		2	0	2	0.0-0	0.0-0	0	0-0	0-0	1	0	0
2	Mikhari Sibblis		1	1	2	0.0-0	1.0-1	0	0-0	0-0	0	0	0
17	James Makszin		0	2	2	0.0-0	0.0-0	0	0-0	0-0	0	0	0
13	Brandon Berger		0	2	2	0.0-0	0.5-1	0	0-0	0-0	0	0	0
21	Dahya Patel		0	2	2	0.0-0	0.0-0	0	0-0	0-0	0	0	0
49	Jack Drake		1	0	1	0.0-0	0.0-0	0	0-0	0-0	0	0	0
19	Nick Presley		1	0	1	0.0-0	0.0-0	0	0-0	0-0	0	0	0
1	Kiael Kelly		1	0	1	0.0-0	0.0-0	0	0-0	0-0	0	0	0
47	Drew Hughes		1	0	1	0.0-0	0.0-0	0	0-0	0-0	0	0	0
34	Brayden Evans		0	1	1	0.0-0	0.0-0	0	0-0	0-0	0	0	0
28	Blair Schonhorst		0	1	1	0.0-0	0.0-0	0	0-0	0-0	0	0	0
21	Joey Stemler		0	1	1	0.0-0	0.0-0	0	0-0	0-0	0	0	0
		Totals	25	30	55	0.0-0	4.0-8	0	0-0	22	3	0	0





## MIAMI (OH)

Pos	##	OFFENSE	Pos	##	OFFENSE
RB	0	Amos, Rashad	QB	1	Kelly, Kiael
WR	1	Wilkins Jr., Joe	WR	14	Edwards, Ahmad
WR	11	Tracy, Javon	RB	15	Cooper, Marquez
WR	13	Marshall, Miles	WR	25	Hill, Austin
WR	15	McDonald, Cade	OL	55	Kaylor, Damon
QB	2	Smith, Aveon	RB	6	Pemberton, Vaughn
OL	56	Holskey, Reid	OL	62	Malkow, Brandon
OL	64	Borders, Kolby	OL	64	Mucciolo, Jon
OL	70	Jados, Will	OL	75	Stewart, Corey
OL	71	Young, John	OL	77	Tyo, Taran
OL	72	Jackson, Ben	TE	87	Abney, Christian
Pos	##	DEFENSE	Pos	##	DEFENSE
DL	0	Ertl, Austin	DB	1	Malry, Aljareek
LB	10	Wise, Ty	DB	11	Charity, Damion
DB	13	Strader, Raion	DL	17	Makszin, James
LB	15	Salopek, Matt	DL	2	Sibblis, Mikhari
DB	16	Blakey, Eli	CB	26	Coleman, Jordan
DB	2	McKee, Yahsyn	S	3	Riley, Jordan
S	21	Dowell, Michael	DB	4	Potts, Tyler
DB	6	Warren, Jacquez	LB	40	Pearce, Cole
DL	8	Ugwu, Brian	DL	8	Houston, Sidney
DL	90	Woullard, Caiden	LB	9	Newson, Keionte
DL	96	Hilton, Kobe	DL	94	Sape, Jack

BALL ST.

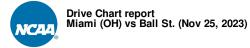
#### Miami (OH)

11-Suttle, Corey, 12-Hondru, Corban, 19-Caldwell, Ambe', 20-Trick, Adam, 23-McWood, Oscar, 24-Yharbrough, Mychal, 26-Coppess, Eli, 29-Walters, Silas, 3-Hardrick, William, 33-Kuwatch, Jackson, 35-Bevelhimer, Alec, 36-Nardone, Dominic, 4-Rogers, Camden, 43-Lyons, Grant, 46-Myers, Luke, 47-Bolden, Luke, 50-Vaughan, Sam, 52-Washington, Nasir, 73-Lawhorn Moore, Brandon, 74-Smith, Gregory, 76-Rohrs, Gavin, 77-Nank, Charlie, 8-Davis, Kevin, 88-Muersch, Nate, 9-Tracy, Kenny, 94-Lukusa, Joshua, 97-Beattie, Brendan, 98-Nicholson, Graham, 99-Collier II, Anthony

#### Ball St.

0-Munson, Nick, 12-Baldwin, Thailand, 13-Berger, Brandon, 15-Borrow, Lucas, 16-Magwood, Qian, 18-Wiegold, Jackson, 19-Presley, Nick, 21-Stemler, Joey, 21-Patel, Dahya, 22-Beebe, Jack, 23-Strickland, Loren, 25-Davis, Elijah, 28-Schonhorst, Blair, 30-Johnson, Caden, 31-Echoles Jr., DeJuan, 34-Evans, Brayden, 38-Spegal, Charlie, 43-Royster, Danny, 44-Webster, Maximus, 47-Hughes, Drew, 49-Drake, Jack, 5-Mims, Kyron, 5-Barfield, Rico, 53-Dunn, Tucker, 54-King, Kyle, 55-Elrod, Dalton, 6-Woodard, Tavion, 73-Mosier, Cole, 86-Morris, Justin, 88-Koziol, Tanner, 96-Courville, Jackson, 97-Harris, John, 99-Frazier, Dakari





## MIAMI (OH)

			Drive	Started		Drive	Ended	Consu	med
Team	Qtr	Spot	Time	Obtained	Spot	Time	How lost	PI - Yds	TOP
MIA	1st	MIA45	14:53	Kickoff	BSU46	12:49	Punt	3 - 9	02:04
MIA		MIA26	08:18	Kickoff	MIA44	06:04	Punt	4 - 18	02:14
MIA		BSU13	04:49	Interception	BSU00	04:00	<b>*TOUCHDOWN</b>	2 - 13	00:49
MIA		MIA26	02:08	Punt	BSU00	14:10	<b>*TOUCHDOWN</b>	6 - 74	02:58
MIA	2nd	MIA25	08:30	Kickoff	MIA38	06:10	Punt	5 - 13	02:20
MIA		MIA40	00:33	Kickoff	MIA45	00:05	Punt	3 - 5	00:28
MIA	3rd	MIA18	13:05	Punt	BSU50	08:48	Downs	9 - 32	04:17
MIA		BSU20	04:46	Interception	BSU20	02:53	*FIELD GOAL	4 - 0	01:53
MIA	4th	MIA28	13:20	Punt	MIA27	11:14	Punt	31	02:06
MIA		MIA25	09:21	Punt	BSU38	07:32	Interception	4 - 37	01:49
MIA		MIA20	03:03	Kickoff	MIA22	02:51	Interception	2 - 2	00:12
MIA		MIA25	01:01	FieldGoalMissed	MIA34	00:00	End of half	4 - 9	01:01

Miami (OH)	Q1	Q2	Q3	Q4	H1	H2	Total
Time of possession	07:28	03:42	06:10	05:14	11:10	11:24	22:34
3rd down conversions	0-2	0-2	1-3	0-2	0-4	1-5	1-9
Average field position	MIA46	MIA33	MIA49	MIA25	MIA42	MIA33	MIA37
4th down conversions	0-0	0-0	0-1	0-0	0-0	0-1	0-1

## BALL ST.

		Drive Started			1		Dri	ve Ende	d	Cons	umed
Team	Qtr	Spot	Time	Obta	ained	Spot	Time		How lost	PI - Yds	TOP
BSU	1st	BSU08	12:49	P	unt	MIA00	08:24		*TOUCHDOWN	9 - 92	04:25
BSU		BSU08	06:04	P	unt	BSU21	04:49		Interception	3 - 13	01:15
BSU		BSU25	04:00	Kic	koff	BSU33	02:08		Punt	3 - 8	01:52
BSU	2nd	BSU28	14:04	Kic	koff	MIA27	08:30		*FIELD GOAL	11 - 45	05:34
BSU		BSU08	06:10	P	unt	MIA11	00:37		*FIELD GOAL	16 - 81	05:33
BSU		BSU10	00:05	P	unt	BSU09	00:00		End of half	11	00:05
BSU	3rd	BSU25	15:00	Kic	koff	BSU28	13:05		Punt	3 - 3	01:55
BSU		BSU50	08:48	Do	wns	MIA28	04:46		Interception	7 - 22	04:02
BSU		BSU25	02:53	Kic	koff	BSU42	13:20		Punt	7 - 17	04:33
BSU	4th	BSU34	11:14	P	unt	BSU37	09:21		Punt	3 - 3	01:53
BSU		BSU07	07:32	Interc	eption	MIA12	03:09		*FIELD GOAL	9 - 81	04:23
BSU		MIA16	02:51	Interc	eption	MIA25	01:01		Missed FG	49	01:50
Ball St.				Q1	Q2	Q3		Q4	H1	H2	Total
Time of pos	ssession			07:32	11:18	08:50		09:46	18:50	18:36	37:26
3rd down c	onversions			0-1	2-5	0-3		0-3	2-6	0-6	2-12
Average field position BSU14		BSU15	BSU33		BSU42	BSU15	BSU38	BSU26			
4th down c	onversions			0-0	1-1	1-1		0-0	1-1	1-1	2-2





			Drive	Started		Drive	Ended	Consumed		
Team	Qtr	Spot	Time	Obtained	Spot	Time	How lost	PI - Yds	TOP	
MIA	1st	MIA45	14:53	Kickoff	BSU46	12:49	Punt	3 - 9	02:04	
BSU		BSU08	12:49	Punt	MIA00	08:24	<b>*TOUCHDOWN</b>	9 - 92	04:25	
MIA		MIA26	08:18	Kickoff	MIA44	06:04	Punt	4 - 18	02:14	
BSU		BSU08	06:04	Punt	BSU21	04:49	Interception	3 - 13	01:15	
MIA		BSU13	04:49	Interception	BSU00	04:00	<b>*TOUCHDOWN</b>	2 - 13	00:49	
BSU		BSU25	04:00	Kickoff	BSU33	02:08	Punt	3 - 8	01:52	
MIA		MIA26	02:08	Punt	BSU00	14:10	<b>*TOUCHDOWN</b>	6 - 74	02:58	
BSU	2nd	BSU28	14:04	Kickoff	MIA27	08:30	*FIELD GOAL	11 - 45	05:34	
MIA		MIA25	08:30	Kickoff	MIA38	06:10	Punt	5 - 13	02:20	
BSU		BSU08	06:10	Punt	MIA11	00:37	*FIELD GOAL	16 - 81	05:33	
MIA		MIA40	00:33	Kickoff	MIA45	00:05	Punt	3 - 5	00:28	
BSU		BSU10	00:05	Punt	BSU09	00:00	End of half	11	00:05	
BSU	3rd	BSU25	15:00	Kickoff	BSU28	13:05	Punt	3 - 3	01:55	
MIA		MIA18	13:05	Punt	BSU50	08:48	Downs	9 - 32	04:17	
BSU		BSU50	08:48	Downs	MIA28	04:46	Interception	7 - 22	04:02	
MIA		BSU20	04:46	Interception	BSU20	02:53	*FIELD GOAL	4 - 0	01:53	
BSU		BSU25	02:53	Kickoff	BSU42	13:20	Punt	7 - 17	04:33	
MIA	4th	MIA28	13:20	Punt	MIA27	11:14	Punt	31	02:06	
BSU		BSU34	11:14	Punt	BSU37	09:21	Punt	3 - 3	01:53	
MIA		MIA25	09:21	Punt	BSU38	07:32	Interception	4 - 37	01:49	
BSU		BSU07	07:32	Interception	MIA12	03:09	*FIELD GOAL	9 - 81	04:23	
MIA		MIA20	03:03	Kickoff	MIA22	02:51	Interception	2 - 2	00:12	
BSU		MIA16	02:51	Interception	MIA25	01:01	Missed FG	49	01:50	
MIA		MIA25	01:01	FieldGoalMissed	MIA34	00:00	End of half	4 - 9	01:01	



## 1et Quarter

						1st Qu	arter				
Ball S	St. wins t	oss and defers; I									
Mior				64 yards	to the MIA0	)1 #8 K.Da	vis return 44	yards to t	he MIA45 (#49 J.	.Drake), out of I	bounds.
		rive starts at 14 (14:53) Shotgui		s rush riał	nt for 4 vard	s gain to t	he MIA49 (#	1 A Malrv	#17.I Makszin)		
2-6									ds to the BSU49	(#1 A.Malry), o	ut of
3-4 4-1	BSU49 BSU46		n #9 K.Tracy Bevelhimer p	y rush mic ount 38 va	ldle for 3 ya rds to the B	rds gain to SU08.	the BSU46	(#1 A.Malr	y; #11 D.Charity)	).	
							ards, 02:04				
		starts at 12:49									Dí
									akey), 1ST DOWI to the BSU25 (#		R1 It of
2-4 1-10		(11:51) Shotgui							se), 1ST DOWN. to the BSU38 (#	13 R.Strader), o	R2 out of
2-3	BSU38		n #15 M.Coo	oper rush	middle for 2	23 yards g	ain to the MI	A39 (#13 F	R.Strader; #15 M	.Salopek), 1ST	DOWN. R3
	MIA39								to the MIA37, En		5.4
2-8 1-10	MIA37 MIA11	(09:34) Shotgui (09:09) No Hud							; #0 A.Ertl), 1ST	DOWN.	R4
2-8	MIA09	(08:29) Shotgu	n #1 K.Kelly	pass com	plete short	right to #6	V.Pemberto	n for 9 var	ds to the MIA00	TOUCHDOWN.	clock P5
		08:24, 1ST DO	WN.	•	•	C					
	MIA03	#96 J.Courville	kick attempt	t failed ( b				L.Borrow	, LS: #53 T.Dunn	), out of bound	s at MIA03.
							<b>), Ball St. 6.</b> ards, 04:25				
		(08:24) #49 J.D	)rake kickoff	58 vards	to the MIA0	)7 #9 K.Tra	acv return 19	vards to t	he MIA26 (#23 L	.Strickland: #34	B.Evans).
		rive starts at 08	3:18	-					,		,
		DOWN.		-		-	-	-	to the MIA42 (#	23 L.Strickland)	, 1ST P1
	MIA42 MIA42	(07:40) Shotgui (06:58) Shotgui	n #2 A.Smitr n #8 K Davis	n rush righ s rush loft	t for 0 yard	s to the M	1A42 (#40 C. MIA44 (#40	Pearce; #8	S.Houston).		
	MIA42		n #2 A.Smith	n pass inc	omplete sho	ort right to	#15 C.McDo	nald.	).		
4-8	MIA44								loss of 5 yards to	o the BSU08 (#	29
		S.Walters; #21	M.Dowell).	-					-		
Ball	St drivo	starts at 06:04			4 p	olays, 18 y	ards, 02:14				
		(06:04) Shotgui	n #15 M.Coo	oper rush	middle for 5	5 vards da	in to the BSL	J13 (#6 J.V	Varren).		
			n #1 K.Kelly						to the BSU21 (#	13 R.Strader; #	±16 P6
1-10	BSU21	(05:02) Shotgui N.Presley).	n #1 K.Kelly	pass inte	rcepted by #	#13 R.Stra	der at BSU4	3 #13 R.St	rader return 30 y	ards to the BSI	J13 (#19
					3 p	olays, 13 y	ards, 01:15				
	· · ·	rive starts at 04			malata abari	+ loft to #0	K Davia for (	) varda ta t	bo POLI10 (#0 C	Houston)	
2-7			n #2 A.Smith						the BSU10 (#8 S. yards to the BSU		VN, clock P2
	BSU03	#98 G.Nicholso		ipt good (l				attie).			
						-	7, Ball St. 6.				
		(04.00) #00 0 1		aleaff CE w			ards, 00:49				
Ball	St. drive	(04:00) #98 G.N starts at 04:00	NICHOISON KIC	CKOIL 65 Y	ards to the r	55000, 10	ouchback.				
			n #1 K.Kelly	pass com	plete short	left to #16	Q.Magwood	for 3 yard	ls to the BSU28 (	#13 R.Strader)	, out of
2-7	BSU28	(03:33) Shotgu	n #1 K.Kelly	rush mide	dle for 3 yar	ds gain to	the BSU31 (	#94 J.Lukı	usa).		
3-4		(02:54) Shotgu									
4-2	BSU33	(02:12) #15 L.B	Borrow punt	41 yards i				cDonald a	t MIA26.		
Miam	ni (OH) d	rive starts at 02	2:08		3	plays, 8 ya	ards, 01:52				
	· · ·			n pass cor	nplete shor	t left to #1	1 J.Tracy for	15 yards t	o the MIA41 (#1	A.Malry), out of	f bounds, P3
		ÌST DÓWN.			·				,	2,7,7	,
1-10	MIA41			n pass cor	nplete shor	t left to #1	1 J.Tracy for	17 yards t	o the BSU42 (#4	0 C.Pearce; #9	P4
1-10	BSIIAD	K.Newson), 1S		1 nase cor	nnlate chor	t loft to #1	5 C. McDonal	d for 8 vor	ds to the BSU34	(#26.1 Colema	n)
2-2									9 (#40 C.Pearce;		
=		DOWN.				· · · · ,			, · · · · · · · · · · · · · · · · · · ·		,
							~				
Sum	many	Score	Time Poss	R	1st Downs P X	т	Conve 3rd	rsions 4td	Rushing	Passing	Penalties
	ni (OH)	7	07:28	<u>n</u> 1	<b>F A</b> 0	5	0-2	0-0	5-14	7-8-0-71	0-0
Ball S		6	07:32	4	2 0	6	0-1	0-0	8-78	6-7-1-35	0-0
		-	-		-	-		-	-		-





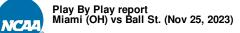
7-6

FIRST QUARTER								MIA				BSU	J	
Score								7				6		
FIRST DOWNS								5				6		
RUSHES-YARDS (NE	:T)						Ę	5-14				8-78	}	
PASSING YDS (NET)	)							71				35		
Passes Cmp-Att-Int							7	'-8-0				6-7-1	1	
TOTAL OFFENSE PL	.AYS-YAF	IDS					1	3-85				15-11	3	
Fumble Returns-Yards	;							0-0				0-0		
Punt Returns-Yards								0-0				15		
Kickoff Returns-Yards								2-63				0-0		
Interception Returns-Y	'ards						-	1-30				0-0		
Punts (Number-Avg)							2	-40.5				1-41.	0	
Fumbles-Lost								0-0				0-0		
Penalties-Yards								0-0				0-0		
Possession Time							0	7:28				07:32	2	
Third-Down Conversio	ns						0	of 2				0 of <sup>-</sup>	1	
Fourth-Down Conversion	ons						0	of 0				0 of (	0	
Red-Zone Scores-Cha	inces							2-2				1-1		
	Ν	IIAMI	(OH)						BALL	ST.				
Rushing	No.	Gain	Loss	Net	TD Lg	Avg	Rushing	No.	Gain	Loss	Net	TD	Lg	Av
Rashad Amos	2	9	0	9	0 5	4.5	Kiael Kelly	5	44	0	44	0	26	8.
Kenny Tracy	1	3	0	3	0 3	3.0	Marquez Cooper	3	34	0	34	0	23	11.
Kevin Davis	1	2	0	2	0 2	2.0								
Aveon Smith	1	0	0	0	0 0	0.0								
Passing	C-A-I	Y	/ds T	D L	ong	Sack	Passing	C-A-I	Y	ds	TD	Long	g	Sack
Aveon Smith	7-8-0		<b>71</b> 1	1	17	0	Kiael Kelly	6-7-1	3	35	1	9		0
Receiving	TAR	No.	Yards	YAC	; TD	Long	Receiving	TAR	No.	Yards	s YA	AC	TD	Long
Javon Tracy	3	3	48	23		17	Ahmad Edwards	2	2	13	4	0	0	7
	5	•	10	23	0	17	Annau Euwarus	2	2	13	1	0		0
Cade McDonald	4	3	20	23	0 1	10	Vaughn Pemberton	2	2	9	1		1	9
			-								1		1 0	9 8
	4	3	20	24	1	10	Vaughn Pemberton	2	1	9	1	ĺ		
Kevin Davis	4	3	20	24	1 0	10	Vaughn Pemberton Nick Presley	2 1	1 1	9 8	1	l 1 1	0	8 3
Kevin Davis Punting	4 1	3 1	20 3	24 6	1 0	10 3	Vaughn Pemberton Nick Presley Qian Magwood	2 1 1	1 1 1	9 8 3	1	1 1 1 ng	0 0	8 3 TE
Kevin Davis Punting Alec Bevelhimer	4 1 <b>No.</b>	3 1 <b>Yds</b>	20 3 <b>Avg</b>	24 6 <b>Long</b>	1 0 <b>In20</b> 2	10 3 <b>TB</b>	Vaughn Pemberton Nick Presley Qian Magwood <b>Punting</b>	2 1 1 <b>No.</b>	1 1 1 Yds	9 8 3 <b>Avg</b>	1 2 2 <b>Lor</b> 41	1 1 1 ng	0 0 <b>In20</b>	8 3 <b>TE</b> 0
Kevin Davis Punting Alec Bevelhimer	4 1 <b>No.</b> 2	3 1 <b>Yds</b>	20 3 <b>Avg</b> 40.5	24 6 <b>Long</b> 43	1 0 <b>In20</b> 2	10 3 <b>TB</b> 0	Vaughn Pemberton Nick Presley Qian Magwood <b>Punting</b> Lucas Borrow <b>Punt Returns</b>	2 1 1 <b>No.</b> 1	1 1 1 Yds	9 8 3 <b>Avg</b> 41.0	1 2 2 <b>Lor</b> 41	       	0 0 <b>In20</b>	8 3 TE
Cade McDonald Kevin Davis Punting Alec Bevelhimer Punt Returns Kick Returns	4 1 <b>No.</b> 2	3 1 <b>Yds</b>	20 3 <b>Avg</b> 40.5	24 6 <b>Long</b> 43	1 0 <b>In20</b> 2 0 L	10 3 TB 0 .ong	Vaughn Pemberton Nick Presley Qian Magwood <b>Punting</b> Lucas Borrow	2 1 1 <b>No.</b> 1 <b>No.</b>	1 1 1 Yds	9 8 3 <b>Avg</b> 41.0 <b>Yards</b>	1 2 <b>Lor</b> 41	1 1 1 1 1 1 TD	0 0 <b>In20</b> 0	8 3 <b>TE</b> 0 .ong
Kevin Davis Punting Alec Bevelhimer Punt Returns Kick Returns	4 1 <b>No.</b> 2 <b>No.</b>	3 1 <b>Yds</b>	20 3 <b>Avg</b> 40.5 <b>Yards</b>	24 6 <b>Long</b> 43 TE	1 0 <u>1n20</u> 2 0 L	10 3 <b>TB</b> 0	Vaughn Pemberton Nick Presley Qian Magwood <b>Punting</b> Lucas Borrow <b>Punt Returns</b> Qian Magwood	2 1 <b>No.</b> 1 <b>No.</b> 1	1 1 1 Yds	9 8 3 <b>Avg</b> 41.0 <b>Yards</b> -5	1 2 <b>Lor</b> 41	1 1 1 1 1 1 1 1 1 0	0 0 <b>In20</b> 0	8 3 TE 0 .ong
Kevin Davis Punting Alec Bevelhimer Punt Returns Kick Returns Kevin Davis	4 1 2 No. No. 1	3 1 <b>Yds</b>	20 3 40.5 Yards Yards 44	24 6 43 TE TE	1 0 <u>In20</u> 2 0 L	10 3 TB 0 .ong 44	Vaughn Pemberton Nick Presley Qian Magwood <b>Punting</b> Lucas Borrow <b>Punt Returns</b> Qian Magwood	2 1 <b>No.</b> 1 <b>No.</b> 1	1 1 1 Yds	9 8 3 <b>Avg</b> 41.0 <b>Yards</b> -5	1 2 <b>Lor</b> 41	1 1 1 1 1 1 1 1 1 0	0 0 <b>In20</b> 0	8 3 <b>TE</b> 0 .ong
Kevin Davis Punting Alec Bevelhimer Punt Returns Kick Returns Kevin Davis Kenny Tracy	4 1 2 No. 2 No. 1 1	3 1 <b>Yds</b> 81	20 3 <b>Avg</b> 40.5 <b>Yards</b> Yards	24 6 43 TE 0 0 0	1 0 <u>In20</u> 2 0 L	10 3 <b>TB</b> 0 .ong 44 19	Vaughn Pemberton Nick Presley Qian Magwood <b>Punting</b> Lucas Borrow <b>Punt Returns</b> Qian Magwood <b>Kick Returns</b>	2 1 <b>No.</b> 1 <b>No.</b> 1 <b>No.</b>	1 1 <b>Yds</b> 41	9 8 3 <b>Avg</b> 41.0 <b>Yards</b> -5	1 2 <b>Lor</b> 41	1 1 1 1 1 1 1 1 1 0	0 0 <b>in20</b> 0 L	8 3 <b>TE</b> 0 .ong
Kevin Davis Punting Alec Bevelhimer Punt Returns Kick Returns Kevin Davis Kenny Tracy Tackles	4 1 2 No. 1 1 1 UA-A	3 1 Yds 81	20 3 4vg 40.5 Yards Yards 44 19 Total	24 6 43 TE 0 0 0 Sa	1 0 2 0 L 0 L	10 3 <b>TB</b> 0 .ong 44 19 <b>TFL</b>	Vaughn Pemberton Nick Presley Qian Magwood Punting Lucas Borrow Punt Returns Qian Magwood Kick Returns Tackles	2 1 No. 1 No. 1 No.	1 1 Yds 41	9 8 3 41.0 Yards -5 Yards	1 2 <b>Lor</b> 41	i 4 19 1 TD 0 TD Sacks	0 0 <b>in20</b> 0 L	8 3 0 0 0 0 0 0 0 0 0 0 0 0 0 0 0 0 0 0
Kevin Davis Punting Alec Bevelhimer Punt Returns Kick Returns Kevin Davis Kenny Tracy Tackles Raion Strader	4 1 2 No. 1 1 1 UA-A 2-2	3 1 Yds 81	20 3 40.5 Yards Yards 44 19 10 total	24 6 43 TE 0 0 0 8a	1 0 2 0 L 0 L 0 L 0 0 L 0 0.0	10 3 <b>TB</b> 0 .ong 44 19 <b>TFL</b> 0.0	Vaughn Pemberton Nick Presley Qian Magwood <b>Punting</b> Lucas Borrow <b>Punt Returns</b> Qian Magwood <b>Kick Returns</b> <b>Tackles</b> Aljareek Malry	2 1 1 <b>No.</b> 1 <b>No.</b> <b>UA-A</b> 2-2	1 1 Yds 41	9 8 3 41.0 Yards -5 Yards Yards 4	1 2 <b>Lor</b> 41	1 4 1 1 7 0 7 7 0 7 0 5 3 6 0.0	0 0 <b>in20</b> 0 L	8 3 <b>TI</b> 0 <b>.ong</b> <b>.ong</b> <b>TFL</b>
Kevin Davis Punting Alec Bevelhimer Punt Returns Kick Returns Kevin Davis Kenny Tracy Tackles Raion Strader Eli Blakey	4 1 2 No. 1 1 1 UA- <i>I</i> 2-2 1-1	3 1 Yds 81	20 3 4vg 40.5 <b>Yards</b> 44 19 19 <b>Total</b> 4 2	24 6 Long 43 TE 0 0 0 Sa 0 0 0 0 0 0	1 0 2 0 L 0 L 0 0 L 0.0	10 3 <b>TB</b> 0 <b>.ong</b> 44 19 <b>TFL</b> 0.0 0.0	Vaughn Pemberton Nick Presley Qian Magwood <b>Punting</b> Lucas Borrow <b>Punt Returns</b> Qian Magwood <b>Kick Returns</b> <b>Tackles</b> Aljareek Malry Cole Pearce	2 1 1 <b>No.</b> 1 <b>No.</b> <b>UA-</b> 2-2 1-3	1 1 Yds 41	9 8 3 410 <b>Yards</b> -5 <b>Yards</b> <b>Yards</b> 4 4	1 2 <b>Lor</b> 41	1 1 1 1 1 1 1 1 1 1 1 1 1 1 1 1 1 1 1	0 0 <b>in20</b> 0 L	8 3 0 0 0 0 0 0 0 0 0 0 0 0 0 0 0 0 0 0
Kevin Davis Punting Alec Bevelhimer Punt Returns	4 1 2 No. 1 1 1 UA-A 2-2	3 1 Yds 81	20 3 40.5 Yards Yards 44 19 10 total	24 6 43 TE 0 0 0 Sa 0 0 0 0 0 0 0 0 0 0 0 0 0 0 0	1 0 2 0 L 0 L 0 L 0 0 L 0 0.0	10 3 <b>TB</b> 0 .ong 44 19 <b>TFL</b> 0.0	Vaughn Pemberton Nick Presley Qian Magwood <b>Punting</b> Lucas Borrow <b>Punt Returns</b> Qian Magwood <b>Kick Returns</b> <b>Tackles</b> Aljareek Malry	2 1 1 <b>No.</b> 1 <b>No.</b> <b>UA-A</b> 2-2	1 1 Yds 41	9 8 3 41.0 Yards -5 Yards Yards 4	1 2 <b>Lor</b> 41	1 4 1 1 7 0 7 7 0 7 0 5 3 6 0.0	0 0 <b>in20</b> 0 L	8 3 <b>TE</b> 0 <b>.ong</b> <b>.ong</b> <b>.ong</b> <b>.TFL</b> 0.0

 1st
 08:24
 BSU - #6 V.Pemberton 9 yd pass from #1 K.Kelly (#96 J.Courville kick blocked), 9-92, 04:25


 1st
 04:00
 MIA - #15 C.McDonald 10 yd pass from #2 A.Smith (#98 G.Nicholson kick), 2-13, 00:49





		2nd Quarter	
1-10	BSU29	Shotgun #2 A.Smith pass complete short left to #9 K.Tracy for 28 yards to the BSU01 (#2 M.Sibblis; #11 D.Charity), 1ST DOWN.	P6
1-G	BSU01 BSU03	(14:10) Shotgun #0 R.Amos rush middle for 1 yard gain to the BSU00 TOUCHDOWN, clock 14:10. #98 G.Nicholson kick attempt good (H: #35 A.Bevelhimer, LS: #97 B.Beattie).	
	00000	Miami (OH) 14, Ball St. 6.	
		6 plays, 74 yards, 02:58	
Ball	St. drive	#98 G.Nicholson kickoff 60 yards to the BSU05 #14 A.Edwards return 23 yards to the BSU28 (#24 M.Yharbrough). starts at 14:04	
1-10 2-7 3-4	BSU31	(14:03) Shotgun #15 M.Cooper rush middle for 3 yards gain to the BSU31 (#13 R.Strader). (13:29) Shotgun #15 M.Cooper rush right for 3 yards gain to the BSU34 (#23 O.McWood; #15 M.Salopek). (12:53) Shotgun #1 K.Kelly pass complete short middle to #14 A.Edwards for 7 yards to the BSU41 (#10 T.Wise), 1ST DOWN.	P7
2-5 3-3	BSU41 BSU46 BSU48 MIA49	<ul> <li>(12:18) Shotgun #1 K.Kelly rush left for 5 yards gain to the BSU46 (#10 T.Wise).</li> <li>(11:37) Shotgun #15 M.Cooper rush middle for 2 yards gain to the BSU48 (#23 O.McWood; #8 B.Ugwu).</li> <li>(10:58) Shotgun #15 M.Cooper rush middle for 3 yards gain to the MIA49 (#23 O.McWood; #8 B.Ugwu), 1ST DOWN.</li> <li>(10:16) Shotgun #1 K.Kelly pass complete short left to #88 T.Koziol for 18 yards to the MIA31 (#6 J.Warren), out of bounds,</li> </ul>	R8 P9
2-9	MIA31 MIA30 MIA27 MIA27	1ST DOWN. (09:42) Shotgun #15 M.Cooper rush middle for 1 yard gain to the MIA30 (#15 M.Salopek). (09:17) Shotgun #1 K.Kelly rush left for 3 yards gain to the MIA27 (#16 E.Blakey; #10 T.Wise). (08:41) Shotgun #1 K.Kelly pass incomplete deep right to #16 Q.Magwood. (08:34) #96 J.Courville field goal attempt from 45 yards GOOD (H: #15 L.Borrow, LS: #53 T.Dunn), clock 08:30.	
		Miami (OH) 14, Ball St. 9.	
		11 plays, 45 yards, 05:34	<b>I</b>
Miam	ni (OH) d	(08:30) #49 J.Drake kickoff 65 yards to the MIA00, Touchback. rive starts at 08:30	
	· · ·	(08:30) Shotgun #0 R.Amos rush middle for 0 yards to the MIA25 (#23 L.Strickland).	
2-10	MIA25	(07:59) Shotgun #0 R.Amos rush right for 11 yards gain to the MIA36 (#4 T.Potts; #9 K.Newson), 1ST DOWN.	R7
	MIA36 MIA36	(07:12) Shotgun #2 A.Smith pass incomplete short middle to #1 J.Wilkins Jr. broken up by #23 L.Strickland. (07:07) Shotgun #2 A.Smith pass complete short left to #15 C.McDonald for 2 yards to the MIA38 (#3 J.Riley), out of bounds.	
3-8 4-8	MIA38 MIA38	(06:30) Shotgun #2 A.Smith pass incomplete deep right to #11 J.Tracy. (06:21) #35 A.Bevelhimer punt 48 yards to the BSU14 #16 Q.Magwood return for loss of 6 yards to the BSU08 (#16 E.Blakey; #21 M.Dowell).	
Rall 9	St drive	5 plays, 13 yards, 02:20 starts at 06:10	
		(06:06) Shotgun #1 K.Kelly rush middle for 19 yards gain to the BSU27 (#21 M.Dowell), 1ST DOWN.	R10
1-10	BSU27	(05:31) Shotgun #15 M.Cooper rush middle for 5 yards gain to the BSU32 (#15 M.Salopek; #16 E.Blakey).	
		(04:57) Shotgun #15 M.Cooper rush middle for 6 yards gain to the BSU38 (#13 R.Strader; #99 A.Collier II), 1ST DOWN.	R11
2-4		(04:21) Shotgun #15 M.Cooper rush middle for 6 yards gain to the BSU44 (#16 E.Blakey; #10 T.Wise). (03:46) Shotgun #15 M.Cooper rush middle for 4 yards gain to the BSU48 (#23 O.McWood; #10 T.Wise), 1ST DOWN.	R12
		(03:08) Shotgun #15 M.Cooper rush middle for 5 yards gain to the MIA47 (#10 T.Wise; #94 J.Lukusa).	
2-5 3-3		(02:32) Shotgun #15 M.Cooper rush middle for 2 yards gain to the MIA45 (#2 Y.McKee; #15 M.Salopek). (01:53) Shotgun #1 K.Kelly pass complete short middle to #14 A.Edwards for 2 yards to the MIA43 (#15 M.Salopek).	
4-1	MIA43	(01:42) Timeout by MIA. (01:41) Shotgun #15 M.Cooper rush middle for 6 yards gain to the MIA37 (#6 J.Warren; #2 Y.McKee), 1ST DOWN.	R13
1-10	MIA37	(01:21) Shotgun #1 K.Kelly pass complete short left to #15 M.Cooper for 11 yards to the MIA26 (#2 Y.McKee; #15 M.Salopek), out of bounds, 1ST DOWN.	P14
1-10	MIA26	(01:16) Shotgun #6 V.Pemberton rush middle for 3 yards gain to the MIA23 (#0 A.Ertl; #10 T.Wise). (01:11) Timeout by BSU.	
2-7	MIA23	Shotgun #1 K.Kelly pass complete short left to #16 Q.Magwood for 8 yards to the MIA15 (#21 M.Dowell; #15 M.Salopek), IST DOWN.	P15
	MIA15	(01:00) Shotgun #1 K.Kelly rush right for 1 yard loss to the MIA16 (#10 T.Wise). (00:56) Timeout by BSU.	
	MIA16 MIA16	(00:56) Shotgun #1 K.Kelly pass incomplete short left to #14 A.Edwards broken up by #21 M.Dowell. (00:49) Shotgun #1 K.Kelly rush middle for 5 yards gain to the MIA11 (#21 M.Dowell; #10 T.Wise).	
4-6	MIA11	(00:40) #96 J.Courville field goal attempt from 29 yards GOOD (H: #15 L.Borrow, LS: #53 T.Dunn), clock 00:37.	<del></del>
<u> </u>		Miami (OH) 14, Ball St. 12. 16 plays, 81 yards, 05:33	]
<b>FA</b> :		(00:37) #49 J.Drake kickoff 35 yards to the MIA30 #43 G.Lyons return 10 yards to the MIA40 (#13 B.Berger; #21 D.Patel).	
	<b>ni (OH) d</b> MIA40	rive starts at 00:33 (00:32) Shotgun #2 A.Smith rush left for 0 yards to the MIA40, out of bounds at MIA40.	
-	MIA40 MIA40	(00:27) Shotgun #2 A.Smith pass incomplete short middle to #13 M.Marshall.	
3-10	MIA40	(00:22) Shotgun #2 A.Smith pass incomplete deep right to #15 C.McDonald broken up by #3 J.Riley.	
4-10 4-5	MIA40 MIA45	PENALTY BSU Offside (#31 D.Echoles Jr.) 5 yards from MIA40 to MIA45. NO PLAY. (00:09) #35 A.Bevelhimer punt 45 yards to the BSU10 #16 Q.Magwood return 0 yards to the BSU10 (#20 A.Trick; #12 C.Hondru).	
		3 plays, 5 yards, 00:28	
		starts at 00:05 Kneel down by Ball St. at BSU09 for loss of 1 yard.	
		1 plays, -1 yards, 00:05	
Sum	mary	Time 1st Downs Conversions Score Poss R P X T 3rd 4td Rushing Passing Penaltic	es

POWERED BY Senius sports





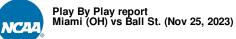


7-6

RUSHES-YARDS (NET)       412         PASSING YDS (NET)       30         PASSING YDS (NET)       24-0         PASSING YDS (NET)       24-0         TOTAL OPFENSE PLAYS-YARDS       00         Fumble Returns-Yards       00         Fumble Returns-Yards       00         Units (Numbor-Avg)       24-6.5         Fumbles-Lost       00         Possession Time       0.0         Ret-Zone Scores-Chances       0.0         Ret-Zone Scores-Chances       0.0         Ret-Zone Scores-Chances       0.0         Reserving       TAR       No.         Reserving       TAR       No.       Yards       YAC         Pound Returns       No.       Yards       YAC       TD         Log       0       0       0       0         Reserving       T	BSU			
Hubic Net No.4.12Passes Cmp.4 It.Int2.4610.42TOTAL OFFENSE PLAYS-YARDS0.0Fumble Returns-Yards0.0Volt Returns-Yards0.0Volt Returns-Yards0.0Volt Returns-Yards2.46.5Volt Returns-Yards0.0Volt ReturnsNo.Volt ReturnsNo.Volt ReturnsNo.Returns <td <="" colspan="2" no.<="" td=""><td>6</td><td></td></td>	<td>6</td> <td></td>		6	
PASSING YDS (NET)       30         Passes Cmp-Att-Int       2.4-0         Fumble Returns-Yards       0.0         Fumble Returns-Yards       0.0         Punt Returns-Yards       0.0         Number-Avg)       2.46.5         Punt Returns-Yards       0.0         Prubis Roters       0.0         Possession Time       0.0         Product Conversions       0.0         Red-Zone Scores-Chances       0.0         Passing       C-A-I       Yds       TD       Long         Reserving       TAR       No.       Yards       TD         Aveon Smith       2.60       30       0       28         Aveon Smith       2.60       0       2       1         Aveon Smith       2.60       0       2       1         Aveon Smith       2.60       30       0       28         CA-I       Yds       TD       Long       Sack         Punting       No.       Yards <t< td=""><td>9</td><td></td></t<>	9			
Passes Gmp-Attlint         2-6-0           TOTAL OFFENSE PLAYS-YARDS         0-0           COLSPEENSE VARYS-YARDS         0-0           Colspan="4">0-0           Punt Returns-Yards         0-0           Colspan="4">0-0           Punts (Number-Avg)         2-46.5           Punts (Number-Avg)         2-46.5           Punts (Number-Avg)         2-46.5           Posters (Number-Avg)         2-46.5           Posters (Number-Avg)         2-46.5           Posters (Number-Avg)         0           Passing Colar (Ease)         0           Posters (Number-Avg)         0           Posters (Number-Avg)         2         0           Posters (Number-Avg)         2         0         0           Posters (Number-Avg)         Posters (Number-Avg)         0         0           Posters (Number-Avg)         No.         Posters (Number-Avg)           Posters (Number-Avg) <td>19-79</td> <td></td>	19-79			
10-42           0-0           0-0           0-0           Non-Returns-Yards         0-0           1-10           2-46.5           Parallis-Yards         0-0           Parallis-Yards         0-0           Parallis-Yards         0-0           Parallis-Yards         0-0           Parallis-Yards         0-0           Passing No.         CA-I         0 12         0 12           Passing         No.         Yards         No.           Yards         TO         Long         Kack Rely         5         SULL ST.           Rushing         No.         Yards         No.           Yards         No.         No.         Yards         No.           Passing         C-A-I         Yards         Yards         No.         Yards         No.	46			
Punt Returns-Yards         0-0           CAL         0-0           Number-Argi         0-0           Punts (Number-Argi)         2-46.5           Punts (Number-Argi)         2-46.5           Punts (Number-Argi)         0-0           Parkit (Number-Argi)         2-46.5           Parkit (Number-Argi)         2-46.5           Parkit (Number-Argi)         0-0           Parkit (Number-Argi)         0 of 2           Parkit (Number-Argi)         Od of 2           Parkit (Number-Argi)         Parkit (Number-Argi)         Parkit (Number-Argi)         Parkit (Number-Argi)           MIAIMI (OH)         Status (Number-Argi)         Parkit (Number-Argi) <th col<="" td=""><td>5-7-0</td><td></td></th>	<td>5-7-0</td> <td></td>	5-7-0		
Paint Returns-Yards         0-0           Side/off Returns-Yards         0-0           Paints (Number-Avg)         246.5           Sumble -Lost         0-0           Pantlies-Yards         0-12           Pansing         C-A-1         Yds           Aveon Smith         1         0         0           Passing         C-A-1         Yds         TD           Receiving         TAR         No.         Yards           Receiving         TAR         No.         Yards	26-125			
Kickoff Returns-Yards       0-0         Punts (Number-Avg)       246.5         Tumbles-Lost       1-0         Panalities-Yards       0-0         Possession Time       0-0         Paralities-Yards       0-0         Possession Time       0-0         Postint-Down Conversions       0-0         Posters-Chances       0-0         Resolution       3       12       0       12       1       1       4.0         Rashad Amos       3       12       0       12       1       1       4.0       0       0       0.0         Reserving       TAR       No.       Yards       YAC       TD       Long       Kiael Kelly       5       32       1       31         Qade Mobonald       2       1       2.8       0       0       0       0       0       0       0       0       0       0       0       0       0       0       0       0       0       1	0-0			
ntarception Returns-Yards       0-0         2-unts (Number-Avg)       2-46.5         Fumbles-Lost       0-0         Penalties-Yards       0-0         Penalties-Yards       0.0         Possession Time       0.3/42         Possession Time       0 of 0         South-Down Conversions       0 of 0         Touth-Down Conversions       0 of 0         Red-Zone Scores-Chances       0 0 12       1       1       4.0         Asshad Arnos       3       12       0       12       1       1       4.0         Assend Arnos       3       12       0       12       1       1       4.0       0       0       0         Passing       C-A-I       Vds       TD       Long       Sack       Marquez Cooper       1       3       0       3         Passing       C-A-I       Yds       YdC       TD       Long       Kiael Kelly       5       32       1<	26			
2-untile - Lost         2-46.5           1-0           0-0           3-34-2           3-34-2           0 of 2           Colspan="4">Colspan="4"           Colspan	1-23			
Fundbles-Lost       1-0         Penalties-Yards       0-0         Possession Time       0-0         Possession Time       0-0         Postession Time       0-0         Fourth-Down Conversions       0-0         Pourth-Down Conversions       0-0         Red-Zone Scores-Chances       0-0         MAMI (OH)       I       0       0       0       0       0       0       0         Rashad Amos       3       12       0       12       1       11       4.0       Marquez Cooper       12       46       0       46         Aveon Smith       1       0	0-0			
0-0         03:42         03:42         0:0 d 0         or o	0-0.0			
Possession Time         03:42           Third-Down Conversions         0 of 2           Fourth-Down Conversions         0 of 0           Red-Zone Scores-Chances         0-0           MiLMI (CH)         BALL S           Rashad Amos         3         12         0         12         1         1         0         0         0         0         0           Rashad Amos         3         12         0         12         1         1         4.0         Marquez Cooper         12         4.6         0         4.6           Aveon Smith         1         0         0         28         0         28         70         Long         Kale Kelly         5         32         1         1         1           Passing         C-A-I         Yds         TD         Long         Sack         Kale Kelly         5         32         9         1         1           Passing         C-A-I         Yds         TD         Long         Kale Kelly         5         72         46         0         0           Beelvining         No.         Yds         Avg         Long         TD         Long         Marquez Cooper         1         1 <td>0-0</td> <td></td>	0-0			
O of 2         O of 0         Section 0         A to 0       O of 0         O of 0	1-5			
O of 0           O of 0           Bed-Zone Scores-Chances         O           No.         Gain         Loss         Bashad Amos         3         12         Ales           Rashad Amos         3         12         1         1         Sack           Aweon Smith         1         1         1         3         2           Passing         C-A-I         Yds         TD         Long         Kiael Kelly         5         32         1           Passing         C-A-I         Yds         TD           CAH         Yds         TD           CAH         Yds	11:18			
OUT       OUT         No.       Gain       Loss       No.       Saka Amos       Saka Maque Cooper       12       46       O       Saka Maque Cooper       Saka Maque Cooper       No.       Varis       TEMINON       CA-I       Yds       VA       Volspan="6"       Maque Cooper       1       3       O       Saka Amos         Aveon Smith       2.66       30       0       28       0       Receiving       CA-I       Yds       YD       Long         Receiving       TAR       No.       Yards       YAC       TD       Long       Receiving       Amad Edwards       3       2       9       1         Javon Tracy       1       1       28       33       0       2       0       0       0       0       0       0       0       0       0       0       0       0       0       0 </td <td>2 of 5</td> <td></td>	2 of 5			
Hushing       No.       Gain       Loss       Net       TD       Lg       Ave         Rashad Amos       3       12       0       12       1       11       4.0         Ave on Smith       1       0       0       0       0       0.0       0.0       Marquez Cooper       12       46       0       46         Ave on Smith       1       0       0       0       0.0	1 of 1			
Rushing         No.         Gain         Loss         Net         TD         Lg         Avg           Rashad Amos         3         12         0         12         1         11         4.0           Aveon Smith         1         0         0         0         0         0.0	1-1			
Rashad Amos       3       12       0       12       1       1       0       <				
Ave on Smith         1         0 <t< td=""><td>TD Lg</td><td>j Av</td></t<>	TD Lg	j Av		
Passing         C-A-I         Yds         TD         Long         Sack           Aveon Smith         2-6-0         30         0         28         0         TEAM         1         0         1         -1           Passing         C-A-I         Yds         TD         Long         Sack         No.         Yards         YAC         TD         Long         Kiael Kelly         5-7-0         46         0           Receiving         TAR         No.         Yards         YAC         TD         Long         Kiael Kelly         5-7-0         46         0           Cade McDonald         2         1         2         0         0         2         Tanner Koziol         1         1         18         1           Looe Wilkins Jr.         1         0 <td< td=""><td>0 6</td><td>3.</td></td<>	0 6	3.		
Passing         C-A-I         Yds         TD         Long         Sack           Aveon Smith         2-6-0         30         0         28         0           Receiving         TAR         No.         Yards         YAC         TD         Long           Receiving         TAR         No.         Yards         YAC         TD         Long           Receiving         TAR         No.         Yards         YAC         TD         Long           Cade McDonald         2         1         2         0         0         2           Cade McDonald         2         1         0         0         0         0           Punting         No.         Yards         TD         Long         Marquez Cooper         1         1         1         1	0 19	6.3		
Passing         C-A-I         Yds         TD         Long         Sack           Aveon Smith         2-6-0         30         0         28         0         Kaal Kelly         5-7-0         46         0           Receiving         TAR         No.         Yards         YAC         TD         Long         Kaal Kelly         5-7-0         46         0           Receiving         TAR         No.         Yards         YAC         TD         Long         Receiving         TAR         No.         Yards         YA           Cade McDonald         2         1         2         0         0         2         Ahmad Edwards         3         2         9         1           Joe Wilkins Jr.         1         0         0         0         0         0         0         Qian Magwood         2         1         8         6           Punting         No.         Yards         TD         Long         Marquez Cooper         1         1         1         7           Alec Bevelhimer         2         93         46.5         48         2         0         Punt Returns         No.         Yards         T           Grant Lyons	0 3	3.0		
Aveon Smith         2-6-0         30         0         28         0           Receiving         TAR         No.         Yards         YAC         TD         Long           Kenny Tracy         1         1         28         33         0         28           Cade McDonald         2         1         2         0         0         2           Joe Wilkins Jr.         1         0         0         0         0         2           Javon Tracy         1         0         0         0         0         0           Punting         No.         Yds         Avg         Long         Marquez Cooper         1         1         18         1           Alec Bevelhimer         2         93         46.5         48         2         0	0 0	-1.		
Receiving         TAR         No.         Yards         YAC         TD         Long           Kenny Tracy         1         1         28         33         0         28           Cade McDonald         2         1         2         0         0         2           Joe Wilkins Jr.         1         0         0         0         0         0           Javon Tracy         1         0         0         0         0         0           Punting         No.         Yads         Avg         Long         Marquez Cooper         1         1         11         7           Alec Bevelhimer         2         93         46.5         48         2         0         Qian Magwood         2         1         8         6           Punt Returns         No.         Yards         TD         Long         Minagwood         2         -6         1	Long	Sack		
Kenny Tracy       1       1       28       33       0       28         Cade McDonald       2       1       2       0       0       2         Joe Wilkins Jr.       1       0       0       0       0       0         Javon Tracy       1       0       0       0       0       0       0         Punting       No.       Yds       Avg       Long       Marquez Cooper       1       1       11       7         Alec Bevelhimer       2       93       46.5       48       2       0       Punt Returns       No.       Yards       TD       Long       Punt Returns       No.       Yards       T         Grant Lyons       1       10       0       10       Ahmad Edwards       1       23       0         Tackles       UA-A       Total       Sacks       TFL       Total       Sacks       TFL       Total       Sacks       Total </td <td>18</td> <td>0</td>	18	0		
Cade McDonald       2       1       2       0       0       2         Joe Wilkins Jr.       1       0 <t< td=""><td>C TD</td><td>Long</td></t<>	C TD	Long		
Javon Tracy       1       0 <td< td=""><td>0</td><td>7</td></td<>	0	7		
Javon Tracy         1         0 <th< td=""><td>0</td><td>18</td></th<>	0	18		
No.         Yds         Avg         Long         In20         TB           Alec Bevelhimer         2         93         46.5         48         2         0           Punt Returns         No.         Yards         TD         Long         Punt Returns         No.         Yards         TD           Kick Returns         No.         Yards         TD         Long         No.         Yards         TD           Grant Lyons         1         10         0         10         Ahmad Edwards         1         23         4           Ty Wise         3-6         9         0.0         1.0         Dahya Patel         0-1         1         0         0.0           Biandon Berger         0-1         1         0         0.0         0.0         Dahya Patel         0-1         1         0           Di bahya Patel         0-1         1         0         0.0         0.0         Damion Charity         0-1         1         0           Matt Salopek         2-5         7         0.0         0.0         0.0         0.0         0.0         0.0         0.0         0.0         0.0         0.0         0.0         0.0         0.0         0.	0	11		
Alec Bevelhimer         2         93         46.5         48         2         0           Punt Returns         No.         Yards         TD         Long         Punt Returns         No.         Yards         TD         Long           Kick Returns         No.         Yards         TD         Long         Magwood         2         -6         Comparison	0	8		
Punt ReturnsNo.YardsTDLongPunt ReturnsNo.YardsTQian Magwood2-61Kick ReturnsNo.YardsTDLongGrant Lyons110010TacklesUA-ATotalSacksTFLTy Wise3-690.01.0Matt Salopek2-570.00.0Eli Blakey0-440.00.0Michael Dowell1-340.00.0Matt Yang Play1-340.00.0Matt Yang Yang Yang Yang Yang Yang Yang Yang	g In20	TE		
Kick Returns         No.         Yards         TD         Long           Grant Lyons         1         10         0         10           Tackles         UA-A         Total         Sacks         TFL           Ty Wise         3-6         9         0.0         1.0           Matt Salopek         2-5         7         0.0         0.0           Eli Blakey         0-4         4         0.0         0.0           Michael Dowell         1-3         4         0.0         0.0           Qian Magwood         2         -6         6           Viscal         0.4         0.0         10         7           Michael Dowell         1-3         4         0.0         0.0           Qian Magwood         2         -6         6           Viscal         3-6         9         0.0         1.0           Brandon Berger         0-1         1         1           Dahya Patel         0-1         1         1           Damion Charity         0-1         1         1           Qian Miley         1-0         1         1           Qian Miley         1-0         1         1 </td <td></td> <td></td>				
Kick Returns         No.         Yards         TD         Long           Grant Lyons         1         10         0         10         Ahmad Edwards         1         23         Image: Straight Str	D L	Long		
Grant Lyons         1         10         0         10           Tackles         UA-A         Total         Sacks         TFL           Ty Wise         3-6         9         0.0         1.0           Matt Salopek         2-5         7         0.0         0.0           Eli Blakey         0-4         4         0.0         0.0         Danya Patel         0-1         1           Other Time         Scoring Play         Uart Mith - #0 R.Amos 1 yd rush (#98 G.Nicholson kick), 6-74, 02:58         Och         Danya Patel         0-1         1	0	0		
Grant Lyons         1         10         0         10           Tackles         UA-A         Total         Sacks         TFL           Ty Wise         3-6         9         0.0         1.0           Matt Salopek         2-5         7         0.0         0.0           Eli Blakey         0-4         4         0.0         0.0         Danya Patel         0-1         1           Other Time         Scoring Play         1-3         4         0.0         0.0         Jordan Riley         1-0         1           Part 14:10         MIA - #0 R.Amos 1 yd rush (#98 G.Nicholson kick), 6-74, 02:58         574         0.0         0.0         0.0	D L	Long		
Ty Wise       3-6       9       0.0       1.0       Brandon Berger       0-1       1         Matt Salopek       2-5       7       0.0       0.0       Dahya Patel       0-1       1         Eli Blakey       0-4       4       0.0       0.0       Damion Charity       0-1       1         Michael Dowell       1-3       4       0.0       0.0       Jordan Riley       1-0       1         Qtr       Time       Scoring Play	0	23		
Matt Salopek         2-5         7         0.0         0.0         Dahya Patel         0-1         1           Eli Blakey         0-4         4         0.0         0.0         Damion Charity         0-1         1           Michael Dowell         1-3         4         0.0         0.0         Jordan Riley         1-0         1           Otr         Time         Scoring Play         Scoring Vision Kick), 6-74, 02:58         Scoring Vision Kick         Scoring Vision Kick <tht< td=""><td>Sacks</td><td>TFL</td></tht<>	Sacks	TFL		
Eli Blakey       0-4       4       0.0       0.0       Damion Charity       0-1       1         Michael Dowell       1-3       4       0.0       0.0       Jordan Riley       1-0       1         Qtr       Time       Scoring Play	0.0	0.0		
Michael Dowell         1-3         4         0.0         0.0         Jordan Riley         1-0         1           Qtr         Time         Scoring Play         Scoring	0.0	0.0		
Michael Dowell         1-3         4         0.0         0.0         Jordan Riley         1-0         1           Qtr         Time         Scoring Play         Scoring	0.0	0.0		
Qtr         Time         Scoring Play           2nd         14:10         MIA - #0 R.Amos 1 yd rush (#98 G.Nicholson kick), 6-74, 02:58	0.0	0.0		
2nd 14:10 MIA - #0 R.Amos 1 yd rush (#98 G.Nicholson kick), 6-74, 02:58		V-ł		
		7-0		
(III VO.3V DOU - #30 J.COUIVIIIE 43 VO FG. 11-43. U3:34		7-3		

2nd 00:37 BSU - #96 J.Courville 29 yd FG, 16-81, 05:33





## 3rd Quarter

Doll 0	Ct drive	(15:00) #98 G.Nicholson kickoff 65 yards to the BSU00, Touchback.	
		starts at 15:00 (14/59) Shataya #15 M Caapar rush middle for 9 yorde gain to the PSU/97 (#9 M MeKae)	
2-8		(14:58) Shotgun #15 M.Cooper rush middle for 2 yards gain to the BSU27 (#2 Y.McKee). (14:27) Shotgun #15 M.Cooper rush left for 0 yards to the BSU27 (#2 Y.McKee; #15 M.Salopek).	
3-8		(13:53) Shotgun #1 K.Kelly pass complete short left to #16 Q.Magwood for 1 yard to the BSU28 (#2 Y.McKee), out of	
0-0	00027	bounds.	
4-7	BSU28	(13:12) #15 L.Borrow punt 44 yards to the MIA28, out of bounds at MIA28 PENALTY MIA Holding (#90 C.Woullard) 10 yards	
		from MIA28 to MIA18.	
		3 plays, 3 yards, 01:55	
		rive starts at 13:05	
		(13:05) Shotgun #0 R.Amos rush right for 2 yards gain to the MIA20 (#40 C.Pearce).	
	MIA20	(12:32) Shotgun #2 A.Smith pass complete short right to #11 J.Tracy for 5 yards to the MIA25 (#1 A.Malry).	-
	MIA25	(11:57) Shotgun #0 R.Amos rush middle for 7 yards gain to the MIA32 (#40 C.Pearce), 1ST DOWN.	R8
	MIA32	(11:23) Shotgun #2 A.Smith rush middle for 1 yard gain to the MIA33 (#9 K.Newson; #94 J.Sape).	_
	MIA33	(10:41) Shotgun #2 A.Smith pass complete short left to #11 J.Tracy for 9 yards to the MIA42 (#11 D.Charity), 1ST DOWN.	P9
	MIA42	(10:08) Shotgun #2 A.Smith pass incomplete short right to #15 C.McDonald broken up by #4 T.Potts.	
	MIA42	(09:58) Shotgun #0 R.Amos rush middle for 2 yards loss to the MIA40 (#23 L.Strickland; #13 B.Berger).	
	MIA40	(09:15) Shotgun #2 A.Smith pass complete short right to #1 J.Wilkins Jr. for 11 yards to the BSU49 (#4 T.Potts).	
4-1	BSU49		
		9 plays, 32 yards, 04:17	
		starts at 08:48	
-		(08:48) Shotgun #1 K.Kelly rush middle for 3 yards gain to the MIA47 (#15 M.Salopek; #16 E.Blakey).	
	MIA47	(08:10) Shotgun #15 M.Cooper rush middle for 8 yards gain to the MIA39 (#21 M.Dowell), 1ST DOWN.	R16
	MIA39	(07:36) Shotgun #15 M.Cooper rush middle for 7 yards gain to the MIA32 (#10 T.Wise).	
	MIA32	(06:59) Shotgun #15 M.Cooper rush right for 5 yards gain to the MIA27 (#23 O.McWood; #10 T.Wise), 1ST DOWN.	R17
	MIA27	(06:20) Shotgun #15 M.Cooper rush middle for 1 yard gain to the MIA26 (#10 T.Wise).	
	MIA26	(05:41) Shotgun #1 K.Kelly sacked for loss of 2 yards to the MIA28 (#90 C.Woullard, #8 B.Ugwu).	
3-11	MIA28	(04:58) Shotgun #1 K.Kelly pass intercepted by #12 C.Hondru at MIA22 #12 C.Hondru return 43 yards to the BSU35 (#1	X18
		K.Kelly), out of bounds PENALTY BSU Personal Foul (#77 T.Tyo) 15 yards from BSU35 to BSU20, 1ST DOWN.	
		7 plays, 22 yards, 04:02	
		rive starts at 04:46	
		(04:43) Shotgun #0 R.Amos rush right for 4 yards loss to the BSU24 (#4 T.Potts).	
		(04:01) Shotgun #9 K.Tracy rush middle for 1 yard loss to the BSU25 (#2 M.Sibblis).	
3-15	BSU25	(03:20) Shotgun #2 A.Smith rush right for 5 yards gain to the BSU20 (#9 K.Newson), out of bounds.	
4-10	BSU20	(02:57) #98 G.Nicholson field goal attempt from 37 yards GOOD (H: #35 A.Bevelhimer, LS: #97 B.Beattie), clock 02:53.	
		Miami (OH) 17, Ball St. 12.	
		4 plays, 0 yards, 01:53	
		(02:53) #98 G Nicholson kickoff 65 yards to the BSU00, Touchback.	
		starts at 02:53	
		(02:52) Shotgun #15 M.Cooper rush left for 5 yards gain to the BSU30 (#16 E.Blakey), out of bounds.	
		(02:24) Shotgun #15 M.Cooper rush middle for 3 yards gain to the BSU33 (#2 Y.McKee; #10 T.Wise).	
		(01:49) Shotgun #15 M.Cooper rush middle for 1 yard gain to the BSU34 (#96 K.Hilton).	-
4-1		(01:17) Shotgun #15 M.Cooper rush middle for 2 yards gain to the BSU36, End Of Play, 1ST DOWN.	R19
1-10	BSU36	(00:40) Shotgun #1 K.Kelly rush middle for 4 yards gain to the BSU40 (#10 T.Wise; #23 O.McWood).	

		Time		1st D	owns		Conve	ersions			
Summary	Score	Poss	R	Р	Х	Т	3rd	4td	Rushing	Passing	Penalties
Miami (OH)	3	06:10	1	1	1	3	1-3	0-1	8-7	3-4-0-25	1-10
Ball St.	0	08:50	3	0	0	3	0-2	1-1	13-39	1-2-1-1	1-15

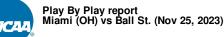




THIRD QUARTER									MIA				BSU		
Score									3				0		
FIRST DOWNS									3				3		
RUSHES-YARDS (NET	Г)								8-7				13-39		
PASSING YDS (NET)									25				1		
Passes Cmp-Att-Int									3-4-0				1-2-1		
TOTAL OFFENSE PLA	AYS-YAR	RDS							12-32				15-40		
Fumble Returns-Yards									0-0				0-0		
Punt Returns-Yards									0-0				0-0		
Kickoff Returns-Yards									0-0				0-0		
Interception Returns-Ya	ards								1-43				0-0		
Punts (Number-Avg)									0-0.0				1-44.0	)	
Fumbles-Lost									0-0				0-0		
Penalties-Yards									1-10				1-15		
Possession Time									06:10				08:50		
Third-Down Conversion	IS								1 of 3				0 of 2		
Fourth-Down Conversion	ons								0 of 1				1 of 1		
Red-Zone Scores-Char	ices								1-1				0-0		
	Ν	ЛІАМІ (	(OH)							BALL	.ST.				
Rushing	No.	Gain	Loss	Net	TD	Lg	Avg	Rushing	No.	Gain	Loss	Net	TD	Lg	Avg
Aveon Smith	3	6	1	5	0	5	1.7	Marquez Cooper	10	34	0	34	0	8	3.4
Rashad Amos	4	9	6	3	0	7	0.8	Kiael Kelly	3	7	2	5	0	4	1.7
Kenny Tracy	1	0	1	-1	0	0	-1.0								
Passing	C-A-I	Yc	T at	D	Long	I	Sack	Passing	C-A-I	ı ۱	/ds 1	D	Long		Sack
Aveon Smith	3-4-0	2	5	0	11		0	Kiael Kelly	1-2-1		1	0	1		1
Receiving	TAR	No.	Yards	YA	c .	TD	Long	Receiving	TAR	No.	Yards	YA		D	Long
Javon Tracy	2	2	14	2		0	9	Qian Magwood	1	1	1	0	)	0	1
Joe Wilkins Jr.	1	1	11	0		0	11	Ahmad Edwards	1	0	0	0	)	0	0
Cade McDonald	1	0	0	0		0	0								
Punting	No.	Yds	Avg	Lon	g	In20	тв	Punting	No.	Yds	Avg	Lon	g	In20	ТВ
								Lucas Borrow	1	44	44.0	44		0	0
Punt Returns	No.		Yards	Т	D	L	ong	Punt Returns	No.		Yards	-	ГD	L	ong
Kick Returns	No.		Yards	Т	D	L	ong	Kick Returns	No.		Yards	-	ГD	L	ong
Tackles	UA-/	A	Total	S	Backs		TFL	Tackles	UA-	Α	Total	ę	Sacks		TFL
Ty Wise	2-3		5		0.0		0.0	Cole Pearce	2-1		3		0.0		0.5
Yahsyn McKee	2-2		4		0.0		0.0	Keionte Newson	1-1		2		0.0		0.0
Eli Blakey	1-1		2		0.0		0.0	Tyler Potts	2-0		2		0.0		1.0
															~ ~
Matt Salopek	0-2		2		0.0		0.0	Aljareek Malry	1-0		1		0.0		0.0

POWERED BY genius sports

3rd 02:53 MIA - #98 G.Nicholson 37 yd FG, 4-0, 01:53



R22

#### 4th Quarter

- BSU40 (15:00) Shotgun #1 K.Kelly rush middle for 1 yard loss to the BSU39 (#21 M.Dowell). 2-6
- 3-7 BSU39 (14:13) Shotgun #1 K.Kelly rush middle for 3 yards gain to the BSU42 (#11 C.Suttle)
- 4-4 BSU42 (13:24) #15 L.Borrow punt 30 yards to the MIA28 fair catch by #15 C.McDonald at MIA28.

7 plays, 17 yards, 04:33

#### Miami (OH) drive starts at 13:20

- 1-10 MIA28 (13:20) Shotgun #0 R.Amos rush left for 1 yard gain to the MIA29 (#3 J.Riley).
- 2-9 MIA29 (12:38) Shotgun #2 A.Smith pass complete short left to #11 J.Tracy for 8 yards to the MIA37 (#1 A.Malry)
- 3-1 MIA37 (11:58) Shotgun #0 R.Amos rush left for 12 yards gain to the MIA49 (#11 D.Charity), out of bounds PENALTY MIA Holding (#71 J.Young) 10 yards from MIA37 to MIA27. NO PLAY.
- (11:28) Shotgun #2 A.Smith pass incomplete deep right to #11 J.Tracy. 3-11 MIA27
- (11:21) #35 A.Bevelhimer punt 39 yards to the BSU34, out of bounds at BSU34. 4-11 MIA27
  - 3 plays, -1 yards, 02:06

#### Ball St. drive starts at 11:14

- 1-10 BSU34 Shotgun #1 K.Kelly rush middle for 7 yards loss to the BSU27 fumbled by #1 K.Kelly at BSU27 recovered by BSU #55 D.Kaylor at BSU27, End Of Play. The previous play is under review. The ruling on the field has been overturned. The fumble was clearly recovered (OVERTURNED PLAY: Shotgun #1 K.Kelly rush for 7 yards loss to the BSU27 fumbled by #1 K.Kelly at BSU27 recovered by BSU #55 D.Kaylor at, End Of Play).
- 2-17 BSU27 Shotgun #1 K.Kelly rush middle for 4 yards gain to the BSU31 (#16 E.Blakey; #15 M.Salopek).
- (10:13) Shotgun #1 K.Kelly pass complete short left to #6 V.Pemberton for 6 yards to the BSU37 (#2 Y.McKee). 3-13 BSU31
- (09:28) #15 L.Borrow punt 50 yards to the MIA13 #15 C.McDonald return 12 yards to the MIA25 (#9 K.Newson), out of 4-7 BSU37 bounds.

## Miami (OH) drive starts at 09:21

1-10 MIA25 (09:21) Shotgun #2 A.Smith pass complete deep middle to #15 C.McDonald for 36 yards to the BSU39 (#26 J.Coleman), P10 1ST DOWN.

3 plays, 3 yards, 01:53

1-10 BSU39	(08:31) Shotgun #0 R.Amos rush middle for 1 yard gain to the BSU38 (#47 D.Hughes).
	(07:42) Timeout by MIA.

- BSU38 (07:39) Shotgun #2 A.Smith pass incomplete short right to #15 C.McDonald. 2-9
- (07:39) Timeout by MIA.
- 3-9 BSU38 (07:38) Shotgun #2 A.Smith pass intercepted by #26 J.Coleman at BSU10 #26 J.Coleman return for loss of 3 yards to the BSU07 (#1 J.Wilkins Jr.), out of bounds.

## 4 plays, 37 yards, 01:49

#### Ball St. drive starts at 07:32

- 1-10 BSU07 (07:22) Shotgun #15 M.Cooper rush middle for 7 yards gain to the BSU14 (#10 T.Wise).
- (06:59) Shotgun #15 M.Cooper rush middle for 6 yards gain to the BSU20 (#10 T.Wise; #8 B.Ugwu), 1ST DOWN. 2-3 BSU14 R20
- (06:27) Shotgun #15 M.Cooper rush middle for 9 yards gain to the BSU29 (#10 T.Wise) 1-10 BSU20
- (05:51) Shotgun #15 M.Cooper rush middle for 2 yards gain to the BSU31 (#90 C.Woullard; #15 M.Salopek), 1ST DOWN. 2-1 BSU29 R21
- 1-10 BSU31 (05:22) Shotgun #1 K.Kelly rush middle for 55 yards gain to the MIA14 (#21 M.Dowell), 1ST DOWN.
- 1-10 MIA14 (04:35) Shotgun #15 M.Cooper rush middle for 1 yard loss to the MIA15 (#23 O.McWood; #99 A.Collier II)
- 2-11 MIA15 (03:57) Shotgun #1 K.Kelly pass complete short left to #0 N.Munson for 3 yards to the MIA12 (#90 C.Woullard).
- 3-8 MIA12 (03:18) Shotgun #1 K.Kelly pass incomplete short right to #88 T.Koziol.

4-8	MIA12	(03:09) #96 J.Cou	urville field goal atte	empt from 29 y	yards GOOD (I	H: #15 L.Borrow,	LS: #53 T.Dunn)	, clock 03:09.

#### Miami (OH) 17, Ball St. 15. 9 plays, 81 yards, 04:23

(03:09) #49 J.Drake kickoff 65 yards to the MIA00 #9 K.Tracy return 20 yards to the MIA20 (#21 D.Patel; #28 B.Schonhorst)


#### Miami (OH) drive starts at 03:03

	IVIIAIII	n (On) u	nve statts at 05.05									
	1-10	MIA20	(03:03) Shotgun #0 R.Amos rush middle for 2 yards gain to the MIA22 (#1 A.Malry; #17 J.Makszin).									
			(02:56) Timeout by BSU.									
	2-8	MIA22	(02:55) Shotgun #2 A.Smith pass intercepted by #40 C.Pearce at MIA17 #40 C.Pearce return 1 yard to the MIA16 (#2									
			A.Smith).									
2 plays, 2 yards, 00:12												
	Ball S	St. drive	starts at 02:51									
	1-10	MIA16	(02:50) Shotgun #1 K.Kelly rush middle for 1 yard gain to the MIA15 (#10 T.Wise).									
			(02:06) Shotgun #15 M.Cooper rush middle for 1 yard loss to the MIA16 (#8 B.Ugwu; #23 O.McWood).									
			(01:58) Timeout by MIA.									
	3-10	MIA16	(01:57) Shotgun #1 K.Kelly rush left for 16 yards gain to the MIA00 TOUCHDOWN nullified by penalty, clock 01:52									
			PENALTY BSU Holding (#75 C.Stewart) 10 yards from MIA16 to MIA26. NO PLAY.									
	3-20	MIA26	(01:51) Shotgun #1 K.Kelly rush middle for 1 yard gain to the MIA25 (#8 B.Ugwu).									
			(01:04) #96 J.Courville field goal attempt from 42 yards NO GOOD blocked by #96 K.Hilton (H: #15 L.Borrow, LS: #53									
			T.Dunn), clock 01:01, out of bounds at MIA00.									
			4 plays, -9 yards, 01:50									
	Miam	i (OH) d	rive starts at 01:01									
	1-10	MIA25	(00:57) Shotgun #0 R.Amos rush middle for 9 yards gain to the MIA34 (#94 J.Sape).									
			(00:54) Timeout by BSU.									
	2-1	MIA34	(00:51) #2 A.Smith rush middle for 3 yards gain to the MIA37 (#94 J.Sape; #21 J.Stemler), 1ST DOWN.	R11								
			(00:E1) Timeout by BCU									

- (00:51) Timeout by BSU. 1-10 MIA37
- Kneel down by Miami (OH) at MIA35 for loss of 2 yards.
- 2-12 MIA35 Kneel down by Miami (OH) at MIA34 for loss of 1 yard. 4 plays, 9 yards, 01:01

Time 1st Downs Conversions R Summary Score Poss P х 3rd 4td Rushing Passing Penalties

# POWERED BY genius sports







0-3

FOURTH QUARTER										MIA				BSL	J		
Score										0				3			
FIRST DOWNS							2					3					
RUSHES-YARDS (NET)								7-13					13-78				
PASSING YDS (NET	)									44				9			
Passes Cmp-Att-Int										2-6-2				2-3-0	)		
TOTAL OFFENSE PLAYS-YARDS								13-57					16-87				
Fumble Returns-Yards								0-0					0-0				
Punt Returns-Yards									1-12				0-0				
Kickoff Returns-Yards	;									1-20				0-0			
Interception Returns-	/ards									0-0				22			
Punts (Number-Avg)								1-39.0				2-40.0					
Fumbles-Lost								0-0				1-0					
Penalties-Yards									1-10					1-10			
Possession Time									05:14					09:46			
Third-Down Conversion	nird-Down Conversions									0 of 2				0 of 4			
Fourth-Down Convers	ions									0 of 0				0 of	0		
Red-Zone Scores-Cha	ances									0-0				1-2			
	MIAMI (OH)									BALL ST.							
Rushing	No.	Gain	Loss	Net	TD	Lg	Avg	F	Rushing	No.	Gain	Loss	Net	TD	Lg	Avg	
Rashad Amos	4	13	0	13	0	9	3.2	ł	Kiael Kelly	7	64	8	56	0	55	8.0	
Aveon Smith	1	3	0	3	0	3	3.0	ſ	Marquez Cooper	6	24	2	22	0	9	3.7	
TEAM	2	0	3	-3	0	0	-1.5	[	Damon Kaylor	0	0	0	0	0	0	0.0	
Passing	C-A-I	۱	/ds T	D	Long		Sack	F	Passing	C-A-I	Y	ds	TD	Long	g	Sack	
Aveon Smith	2-6-2		44	0	36		0	ł	Kiael Kelly	2-3-0		9	0	6		0	
Receiving	TAR	No.	Yards	YA	с т	D	Long	F	Receiving	TAR	No.	Yards	s Y	AC	TD	Long	
Cade McDonald	2	1	36	1	C	)	36	1	Vaughn Pemberton	1	1	6		6	0	6	
Javon Tracy	3	1	8	1	C	)	8	1	Nick Munson	1	1	3		3	0	3	
Joe Wilkins Jr.	1	0	0	0	C	)	0	٦	Fanner Koziol	1	0	0		0	0	0	
Punting	No.	Yds	Avg	Lon	g lı	n20	тв	F	Punting	No.	Yds	Avg	Lo	ng	In20	тв	
Alec Bevelhimer	1	39	39.0	39		0	0	L	Lucas Borrow	2	80	40.0	5	0	0	0	
Punt Returns	No.		Yards	Т	D	L	.ong	Punt Returns	Punt Returns	No.		Yards	TD		L	ong	
Cade McDonald	1		12		0		12										
Kick Returns	No.		Yards		TD		.ong	Kick Returns	No.	Yards		TD		L	ong		
Kenny Tracy	1		20		0		20	_									
Tackles	UA-	Α	Total	S	Backs		TFL	٦	Fackles	UA-A	4	Total		Sacks		TFL	
Ty Wise	3-1		4		0.0		0.0	7	Aljareek Malry	1-1		2		0.0		0.0	
Brian Ugwu	1-2		3		0.0		0.5		Jack Sape	1-1		2		0.0		0.0	
Caiden Woullard	1-1		2		0.0		0.0	E	Blair Schonhorst	0-1		1		0.0		0.0	
Matt Salopek	0-2		2		0.0		0.0	[	Dahya Patel	0-1		1		0.0		0.0	
Qtr Time Scoring	Play															V-H	

4th 03:09 BSU - #96 J.Courville 29 yd FG, 9-81, 04:23

